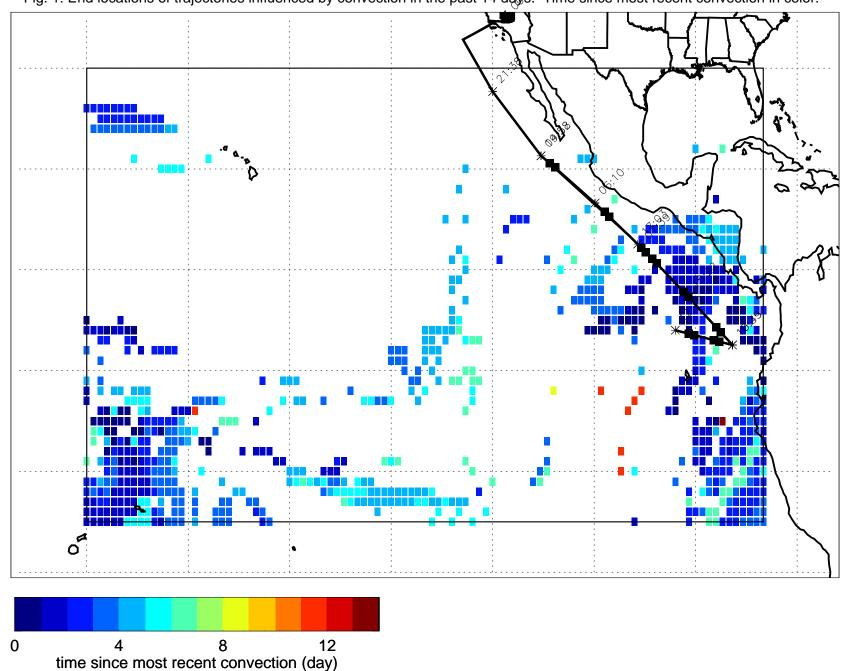
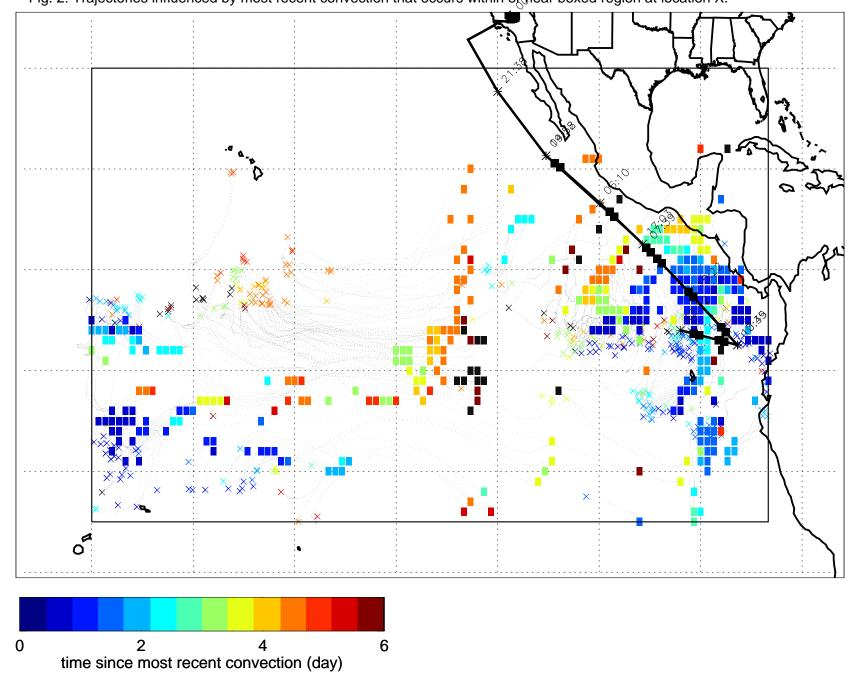
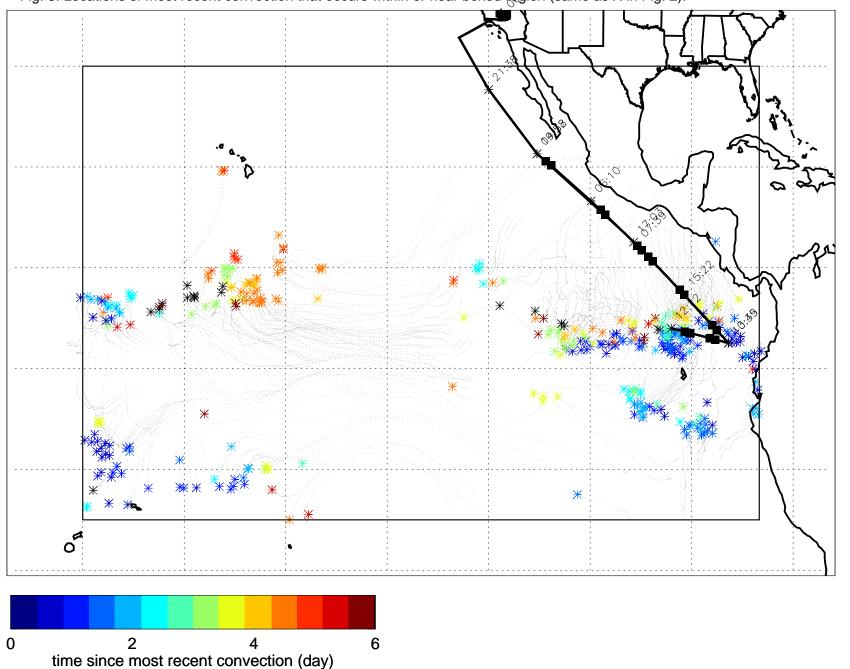
Convectively-influenced 14-day back trajectory at 57 kft level from boxed region on 03/01/2013, 00Z Fig. 1: End locations of trajectories influenced by convection in the past 14 days. Time since most recent convection in color.



Convectively-influenced 14-day back trajectory at 57 kft level from boxed region on 03/01/2013, 00Z Fig. 2: Trajectories influenced by most recent convection that occurs within or mean boxed region at location X.



Convectively-influenced 14-day back trajectory at 57 kft level from boxed region on 03/01/2013, 00Z Fig. 3: Locations of most recent convection that occurs within or near boxed region (same as X in Fig. 2).



Convectively-influenced 14-day back trajectory at 57 kft level from boxed region on 03/01/2013, 00Z Fig. 4: Trajectories influenced by most recent convection that occurs outside of boxed region at location X.

