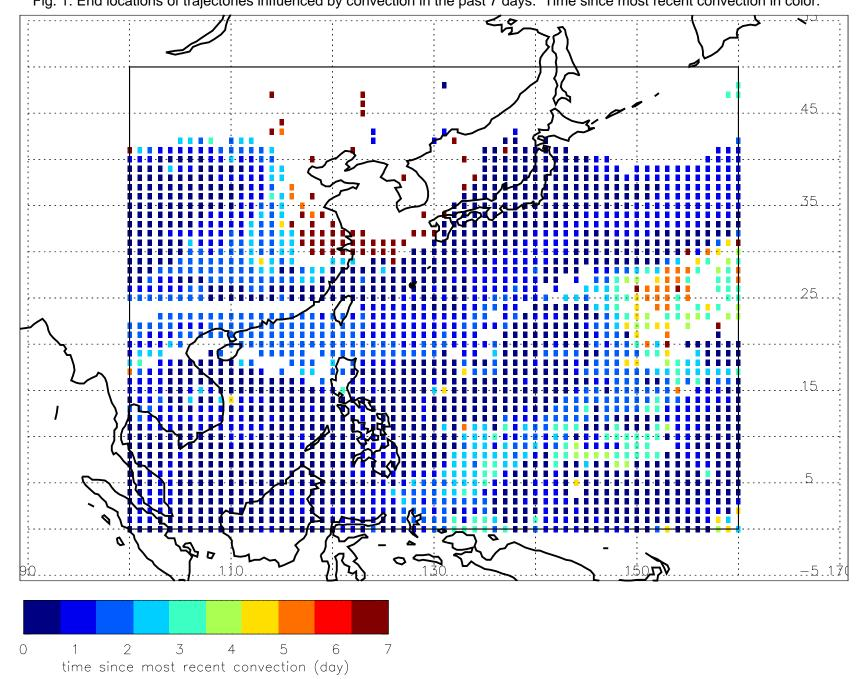
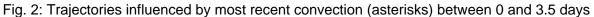
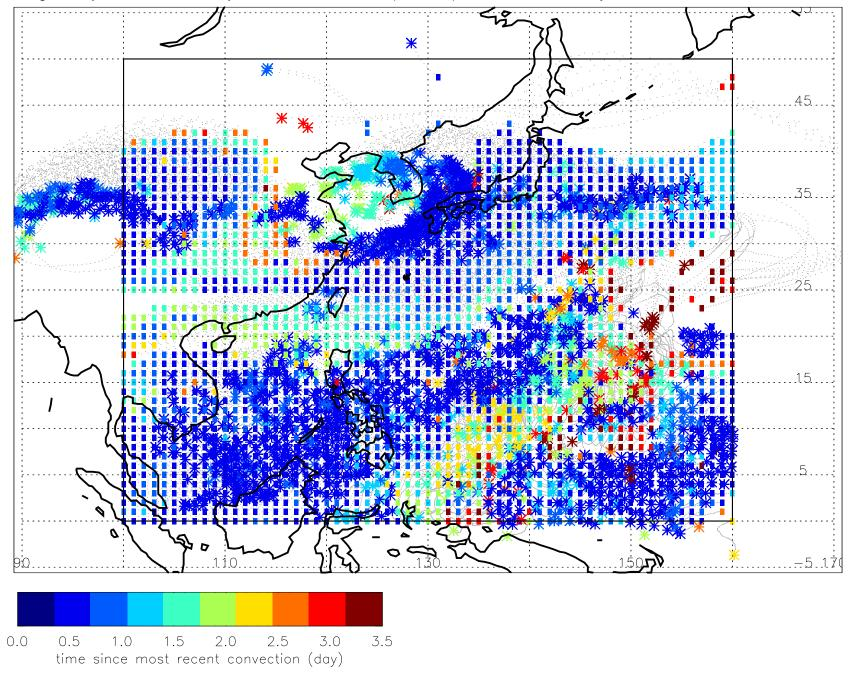
## Convectively-influenced 7-day back trajectory at 45 kft level from boxed region on 07/24/2020, 06Z Fig. 1: End locations of trajectories influenced by convection in the past 7 days. Time since most recent convection in color.



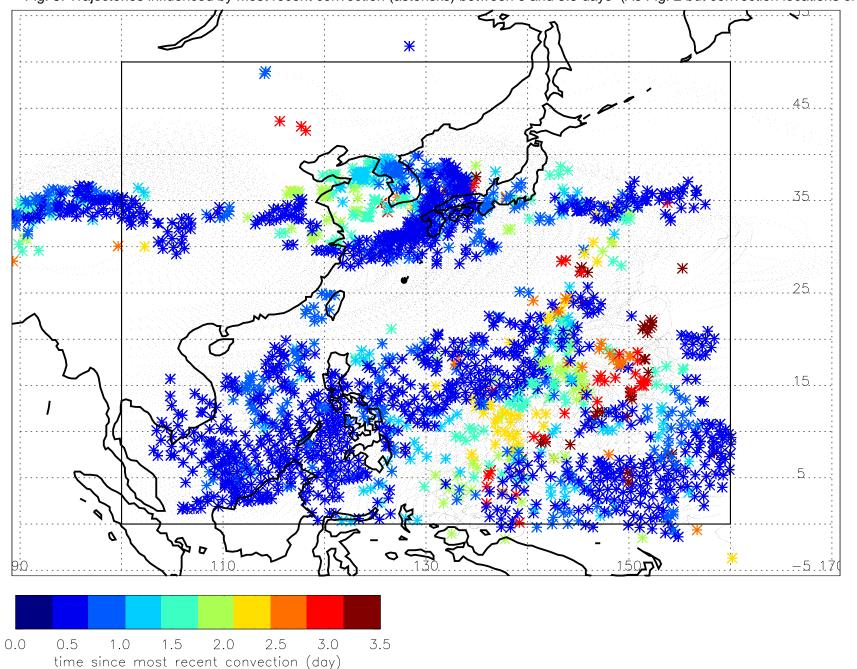
### Convectively-influenced 7-day back trajectory at 45 kft level from boxed region on 07/24/2020, 06Z



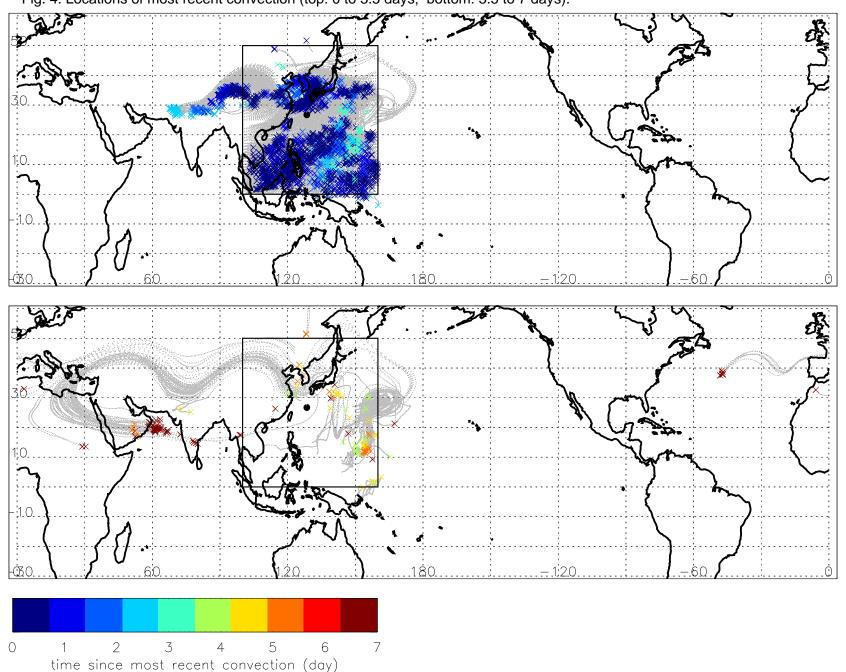


#### Convectively-influenced 7-day back trajectory at 45 kft level from boxed region on 07/24/2020, 06Z

Fig. 3: Trajectories influenced by most recent convection (asterisks) between 0 and 3.5 days (As Fig. 2 but convection locations only)



# Convectively-influenced 7-day back trajectory at 45 kft level from boxed region on 07/24/2020, 06Z Fig. 4: Locations of most recent convection (top: 0 to 3.5 days; bottom: 3.5 to 7 days).



## Convectively-influenced 7-day back trajectory at 45 kft level from boxed region on 07/24/2020, 06Z Fig. 5: Trajectories influenced by most recent convection that occurs outside of boxed region at location X.

